


My Trip to The Hideaway





I enter The Hideaway through the front door.





I walk down the corridor and go through the door.



I can walk up the stairs or take the lift. The lift is very slow but it will help me if I cannot walk up the stairs.




I may have to wait patiently and line up with my adult before going into the play area.



When I am allowed in, I will walk up to the desk where a friendly member of staff will sign me in.



As I walk in, I will see a big wooden boat. The boat is Noah's Ark and has more seats at the top and a classroom inside.



I may see adults working in the classroom. Sometimes I might be meeting [] in the classroom.



There are lots of areas for me to play in. I may have to wait patiently beofore entering each area.



I can play in the Role Play area.



I can play in the Consruction Zone.




I can play on the Bouncy Castle.



I can play in the Craft Area.



I can play in Woodland Area.



I can play in the Sensory Room.



I can play in the Soft Play.





There is a café where I can have a drink and some food.



There are toilets in the café. My adult will have a coloured wristband which matches the cubicle we can use.



The staff at The Hideaway all wear purple t-shirts and will help me if I need it.



I can have lots of fun playing at The Hideaway!